


LIVING SKETCHES collection

Signature is a flooring industry leader focused solely on helping our clients create extraordinary hospitality and senior living spaces. Fueled by a passion for our craft and a complete dedication to service, we are driven to achieve exceptional flooring solutions that expand each client's vision. Through creative styling, world-class custom design capabilities, a spirit of innovation and the highest quality of service, we provide an experience as inspiring and authentic as our flooring.



The LIVING SKETCHES Collection is inspired by the creative process of bringing beautiful art to life. A simple, hand-drawn sketch can inspire a refined and expressive work of art. These designs awaken your creativity with a layered combination of crisp lines, soft curves and intentional brushstrokes. From bold geometrics to softer organic patterns, the LIVING SKETCHES Collection creates an inviting, yet dramatic effect in hospitality spaces.



SKETCHES & GESTURES
GUESTROOM COORDINATING COLLECTION
The Sketches & Gestures Guestroom Collection
are expressive and energetic patterns, using art
methods of gestural painting and classic free-hand
drawing. These various styles bring artistry flair and
originality to guestroom projects. Constructed as an
Infinity two-color guestroom collection, and available
as high performance broadloom with full color
customization. For more information, visit our website
at signagureflooring.com/custom_collections
Featuring pattern: HC073

HC136 12'W


LIVING SKETCHES COLLECTION



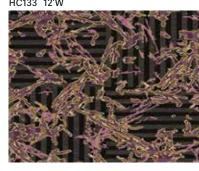

































3103

Available in twelve coordinating patterns, the LIVING SKETCHES Collection's bold, energetic patterns add depth and interest that allow for gradual transitions throughout an entire space, from public spaces to corridors to guestrooms.

The LIVING SKETCHES Collection is available as high-performance broadloom and carpet tile with full color customization.

- TWELVE PATTERNS
- 100% SOLUTION DYED NYLON
- BROADLOOM 12' W
- TEN COLORPOINT TECHNOLOGY (PUBLIC SPACES & CORRIDORS) 42 OZ. TUFTED PILE WEIGHT
- TWO CARPET TILE I COLORPOINT TECHNOLOGY 32 OZ. TUFTED PILE WEIGHT, 24" X 24"

LIVING SKETCHES COLLECTION



HC133 BROADLOOM 12' W | PATTERN REPEAT 72" W X 69.81" L | COLORPOINT



HC131 RUG 12' W | PATTERN SIZE 12' W X 16' L | COLORPOINT ROOMSCENE FEATURED ON COVER OF BROCHURE
















BROADLOOM 12' W | PATTERN REPEAT 72" W X 69.81" L | COLORPOINT

SIGNATUREFLOORING.COM SIGNATUREFLOORING.COM

LIVING SKETCHES collection



HC135

BROADLOOM 12' W | PATTERN REPEAT 144" W X 144" L | COLORPOINT









HC132

BROADLOOM 12' W | PATTERN REPEAT 72" W X 69.81" L | COLORPOINT ROOMSCENE FEATURED ON PAGE 15 OF BROCHURE.











BROADLOOM 12' W | PATTERN REPEAT 144" W X 144" L | COLORPOINT

SIGNATUREFLOORING.COM SIGNATUREFLOORING.COM

LIVING SKETCHES COLLECTION

BROADLOOM 12' W | PATTERN REPEAT 144" W X 140" L COLORPOINT

















BROADLOOM 12' W | PATTERN REPEAT 72" W X 144" L COLORPOINT




















BROADLOOM 12' W | PATTERN REPEAT 144" W X 122.18" L COLORPOINT


















HC140 BROADLOOM 12' W | PATTERN REPEAT 72" W X 144" L | COLORPOINT



HC139 BROADLOOM 12' W | PATTERN REPEAT 144" W X 140" L COLORPOINT



BROADLOOM 12' W | PATTERN REPEAT 144" W X 122.18" L COLORPOINT

LIVING SKETCHES COLLECTION

BROADLOOM 12' W | PATTERN REPEAT 72" W X 87.27" L COLORPOINT











HC138

BROADLOOM 12' W | PATTERN REPEAT 72" W X 69.81" L COLORPOINT






















ROOMSCENE FEATURED ON BACK COVER OF BROCHURE.



BROADLOOM 12' W | PATTERN REPEAT 72" W X 96" L COLORPOINT





















HC136 BROADLOOM 12' W | PATTERN REPEAT 72" W X 87.27" L | COLORPOINT




BROADLOOM 12' W | PATTERN REPEAT 72" W X 96" L | COLORPOINT

SIGNATUREFLOORING.COM



CT0121, CT0122 CARPET TILE | 24" X 24" TILES | COLORPOINT



CT0121 24" x 24" CARPET TILE COLORPOINT







CT0121 24" x 24" CARPET TILE COLORPOINT







We Make Custom Easy


Šignature

Signature Spark allows you to create custom carpet patterns and tackboards, manage project assets, find inspiration and more.

Signature is known for its dedication to helping customers achieve their unique vision for senior living and hospitality environments. We understand that you are incredibly busy and constantly have tight project timelines. So we offer a customization process that is fast, easy and doesn't require you to compromise your design vision to meet your deadlines.









INSPIRATION

DESIGN

PLANNING + ESTIMATING

CARPET SAMPLE

STEP ONE: INSPIRATION

The first step to creating a signature floor is simply for you to send us your inspiration for the carpet's design. From this inspiration, we then begin to make your vision a reality.

STEP TWO: **DESIGN**

Our expert Design Team uses the inspiration to create the carpet design and then provides a 2D digital rendering (CAD) of the carpet for your evaluation. Working closely with you ensures the carpet design fully captures your vision. Digitally rendered room scene images using the design are also available.

STEP THREE: CARPET SAMPLE

Once the digital rendering of the design is approved, we create a physical sample of the carpet (a "strike-off") and provide it for your evaluation and approval.

STEP FOUR: PLANNING + ESTIMATING

We then render floor plans using the design and provide estimated quantities for project accuracy through our experienced Planning and Estimating Team.

STEP FIVE: PRODUCTION

When the strike-off is approved, the order can be placed, and we create the custom carpet that is ready for installation. With a simple custom design process, Signature makes it easy for designers to create signature spaces.

Ignite your creativity with Signature Spark. To get started on your custom product, log on to signatureflooring.com/spark or contactus at 800-809-7086.



SIGNATUREFLOORING.COM SIGNATUREFLOORING.COM

FLOORS FOR SIGNATURE SPACES

